




INFORM 26° ROUND

01.01.2024



Versatility and fun are what Inform Round shelving is all about.

This shelving system offers dynamic change for your library or school environment while adding valuable display or book storage options and also helps to define creative or collaborative areas.

This simple and timeless system fits perfect with our Ratio line of shelving, as well as the Inform counter, table and search station. Together, they encapsulate the true meaning of flexibility. The modular construction provides the highest degree of functionality and versatility, while the various melamine options are highlighted by the acrylic back panels.

The double-sided Inform Round shelving system is available in three heights with adjustable feet and in two heights with castors. The design of the shelving system allows for easy assembly and adjustment without the use of specific tools.





INDEX

DESIGN OPTIONS	4
TECHNICAL SPECIFICATIONS	6
DIMENSION	7
CONFIGURATION OPTIONS	8
INFORM ROUND CONFIGURATIONS Curved - with adjustable feet Curved - with castors Wave - with adjustable feet Wave - with castors	10111213
SHELVES Inner shelves Outer shelves	15



DESIGN OPTIONS

WOODEN COMPONENTS - MELAMINE

A PRICE GROUP - BASIS PRICE



Signal white RAL 9003



Oyster white Similar to RAL 1013



Pure white Similar to RAL 9010



Steel blue RAL 5011



Dusty grey Similar to RAL 7037



Basalt grey Similar to RAL 7012



D19 Slate grey Similar to RAL 7015 and RAL 7016



D04 **Beech decor**



Maple decor



D06 **Cherry decor**



Oak decor



D08 Olive decor

C PRICE GROUP - BASIS PRICE WITH 10% SURCHARGE



D64 Signal yellow RAL 1003



D65 Yellow orange **RAL 2000**



D66 **Pure orange** RAL 2004



D67 Traffic red RAL 3020



E02 Ruby red Similar to RAL 3003



Lime green Similar to NCS S1060-G40Y Similar to RAL 6011



D68 Reseda green



D14 **Crystal blue** Similar to NCS S1020-R90B RAL 5014



D73 Pigeon blue



D74 Ocean blue Similar to RAL 5020



D69 **Light grey** Similar to RAL 7035



White aluminium Jet black Similar to RAL 9006



Similar to RAL 9005

DESIGN OPTIONS

ACRYLIC COMPONENTS

A PRICE GROUP - BASIS PRICE



Crystal clear







TECHNICAL SPECIFICATIONS

GENERAL SPECIFICATIONS

MAXIMUM LOAD

Wooden shelves are to be loaded with a maximum of 60 kg.

SHELVES

Bay H1096 must have four shelves (top and bottom) and bay H1512 or higher must have six shelves (top, intermediate and bottom) screwed into the panels for stability. The remaining shelves can be inserted via pins.

ASSEMBLY

All shelving units come knocked-down. No special fittings or tools are needed.

CASTORS

2 bays: 10 castors in total; 6 with brakes, 4 without brakes (placed in the centre).

3 bays: 14 castors in total; 8 with brakes, 6 without brakes (placed in the centre).

WOODEN COMPONENTS

The surface of the wooden components is melamine coated. They are conformed to the norm EN 13986 of material type P2 and must only be used indoors.

MELAMINE COATED PANELS AND TOP SHELVES

are made of 38 mm E1 quality particle board and have a 2 mm ABS border.

MELAMINE COATED SHELVES

are made of 25 mm E1 quality particle board and have a 2 mm ABS border.

ACRYLIC COMPONENTS

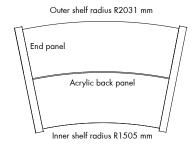
ACRYLIC BACK PANELS

are made of 3/5 mm acrylic glass panel (depending on colour), known as Plexiglas XT®. This material is conformed with the EU norm EN 13501-1 (classification D like the German's norm DIN 4102-1)

CLEANING

Clean wooden-, metal- and acrylic surfaces with a damp cloth and wipe dry with a clean cloth. Use a water-based cleaning agent. DO NOT USE A DETERGENT!

DIMENSIONS



Inform wooden round shelving is a double-sided shelving, that is delivered in either 2 or more adjoining bays. The round shelving is 26 degrees.

The round shelving system is delivered with either castors or adjustable feet. The depth of the shelves is 260 mm and are adjustable in 32 mm increments. Below you can see our recommendation for placing the shelves.

The panel comes with a flat front end. The shelves are almost flush with the panels, the distance between the front edge of the panel and the front edge of the shelf is 7 mm. The holes are placed 37 mm from the edge of the panel.

Inform round configurations are delivered as standard with 25 and 38 mm E-1 quality particle board with melamine coated finish (see Design Options page 4). The back is a 5 mm acrylic panel.

HEIGHTS

Inform round shelving with adjustable feet is available in 3 heights: 1096, 1512, and 1768 mm.


Inform round shelving with castors is available in 2 heights: 1219 and 1635 mm.





DEPTHS

The double-sided Inform shelving is 540 mm deep with 260 mm shelf depths.

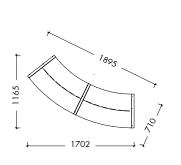


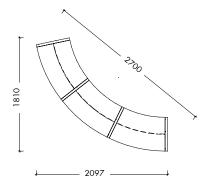
CONFIGURATIONS & DIMENSIONS

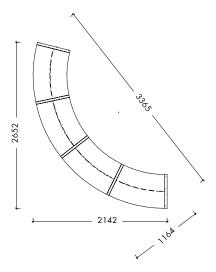


An endless option of shapes and configurations - create half circles, horseshoes or waves.

The result – the most fun you've ever had setting up library shelving.



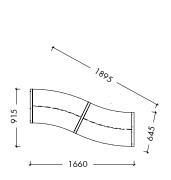


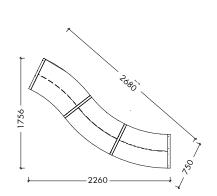


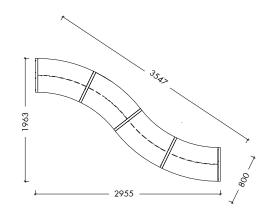




CONFIGURATIONS & DIMENSIONS

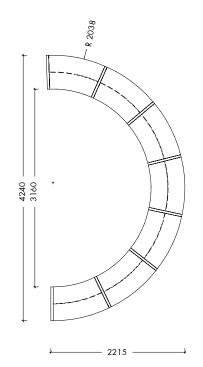


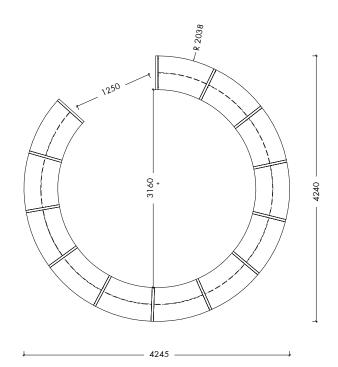












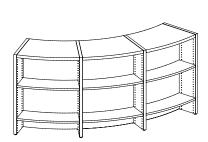


CURVED WITH ADJUSTABLE FEET

A complete shelving system with end panels, top shelves, wooden shelves with no backedge and acrylic back panel. Extra shelves can be ordered, see page 15.

H1096 mm (1 top, 2 inner and 2 outer shelves per bay)

All shelves are mounted with screws (included).



No.	of
bay	/S

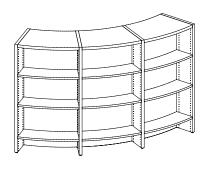
2
3
4
5
6
7
8
9

Item no.

BBI7101602026 BBI7101603026 BBI7101604026 BBI7101605026 BBI7101606026 BBI7101608026 BBI7101609026

H1512 mm (1 top, 3 inner and 3 outer shelves per bay)

In each bay, the top, bottom and the second lowest shelves are mounted with screws (included), the remaining shelves are mounted with pins (included).



No.	of
bay	/S

2	
3	
4	
5	
6	
7	
8	

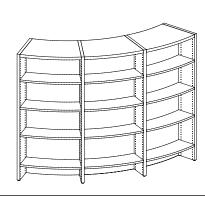
9

Item no.

BBI7102602036 BBI7102603036 BBI7102604036 BBI7102605036 BBI7102606036 BBI7102607036 BBI7102609036

H1768 mm (1 top, 4 inner and 4 outer shelves per bay)

In each bay, the top, bottom and the middle shelves are mounted with screws (included), the remaining shelves are mounted with pins (included).



\	lo.	ot
k	oay	/S

2	
3	
4	
5	
6	
7	
8	
9	

ltem no.

BBI7103602046 BBI7103603046 BBI7103604046 BBI7103605046 BBI7103606046 BBI7103608046 BBI7103609046

CURVED WITH CASTORS

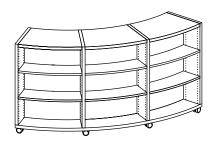
A complete shelving system with end panels, top shelves, wooden shelves with no backedge, acrylic back panel and bottom castor plate.

H1219 mm (1 top, 2 inner and 2 outer shelves on each bay and 1 full length bottom castor plate)

In each bay, the top and the second lowest shelves as well as the castor plate are mounted with screws (included), the remaining shelves are mounted with pins (included).

No.	
bay	/S
_	

BBI71214602026 BBI71214603026



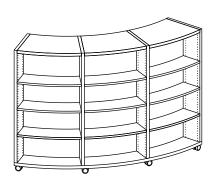
H1635 mm (1 top, 3 inner and 3 outer shelves on each bay and 1 full length bottom castor plate)

In each bay, the top and the middle shelves as well as the castor plate are mounted with screws (included), the remaining shelves are mounted with pins (included).

bay	
2	

3

BBI71215602036 BBI71215603036



WAVES WITH ADJUSTABLE FEET

A complete shelving system with end panels, top shelves, wooden shelves with no backedge and acrylic back panel. Extra shelves can be ordered, see page 15.

H1096 mm (1 top, 2 inner and 2 outer shelves per bay)

All shelves are mounted with screws (included).

No. of bays

Item no.

2

BBI7101602026 BBI7101603026





H1512 mm (1 top, 3 inner and 3 outer shelves per bay)

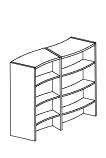
In each bay, the top, bottom and the second lowest shelves are mounted with screws (included), the remaining shelves are mounted with pins (included).

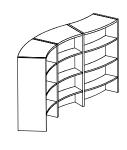
No. of bays

2

Item no.

BBI7102602036 BBI7102603036





H1768 mm (1 top, 4 inner and 4 outer shelves per bay)

In each bay, the top, bottom and the middle shelves are mounted with screws (included), the remaining shelves are mounted with pins (included).

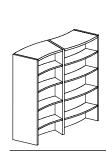
No. of bays

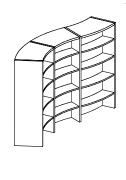
2

3

Item no.

BBI7103602046 BBI7103603046







WAVES WITH CASTORS

A complete shelving system with end panels, top shelves, wooden shelves with no backedge, acrylic back panel and bottom castor plate.

H1219 mm (1 top, 2 inner and 2 outer shelves on each bay and 1 full length bottom castor plate)

In each bay, the top and the second lowest shelves as well as the castor plate are mounted with screws (included), the remaining shelves are mounted with pins (included).

No. of bays

2

ltem no.

BBI71224602026 BBI71224603026





H1635 mm (1 top, 3 inner and 3 outer shelves on each bay and 1 full length bottom castor plate)

In each bay, the top and the middle shelves as well as the castor plate are mounted with screws (included), the remaining shelves are mounted with pins (included). No. of bays

110111 110

2 3

BBI71225602036 BBI71225603036













SHELVES

Inner shelf

With pins

Item no.

BI703636



Outer shelf

With pins

Item no.

BI703616



Clip plastic label holder

H21 mm. Transparent, antireflective plastic. Incl. white label. Clips into groove underneath shelf. Can glide along shelf. Width mm

105

105 210 Item no.

B4017102 B4017107

